



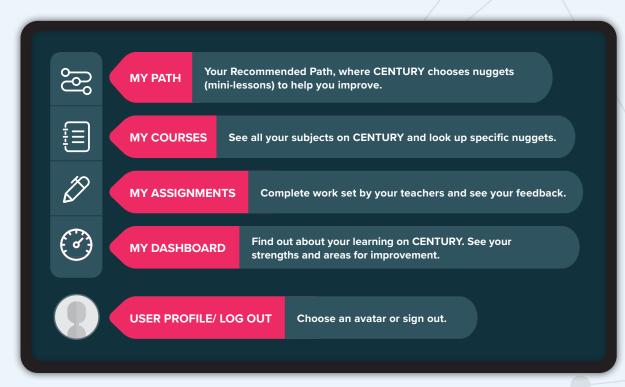
# What is CENTURY?

CENTURY is a website that helps you with your learning in Maths, English and Science.

#### What does it do?

CENTURY gets to know you better through a diagnostic quiz. This diagnostic works out your strengths and areas for improvement and then gives you mini-lessons called 'nuggets' on your recommended path. Each student's recommended path is different and it constantly changes to best help you in your learning.

Your teachers can also send you nuggets to do on CENTURY.



### MY RECOMMENDED PATH

\*The Solar Sustem



Complete nuggets suggested by CENTURY or set by your teachers.



'Diagnostic' nuggets are mini assessments at the start of a topic which help CENTURY identify and then fill any gaps in knowledge or address misconceptions. If you immediately move onto another diagnostic, well done, that means you scored 100%.

SUBJECTS
CENTURY
English
Mothematics
Science
CANCEL

SUBJECTS
Choose
which
subjects
you see
in your
path.



**CENTURY** 



This nugget has been set by your teacher



START

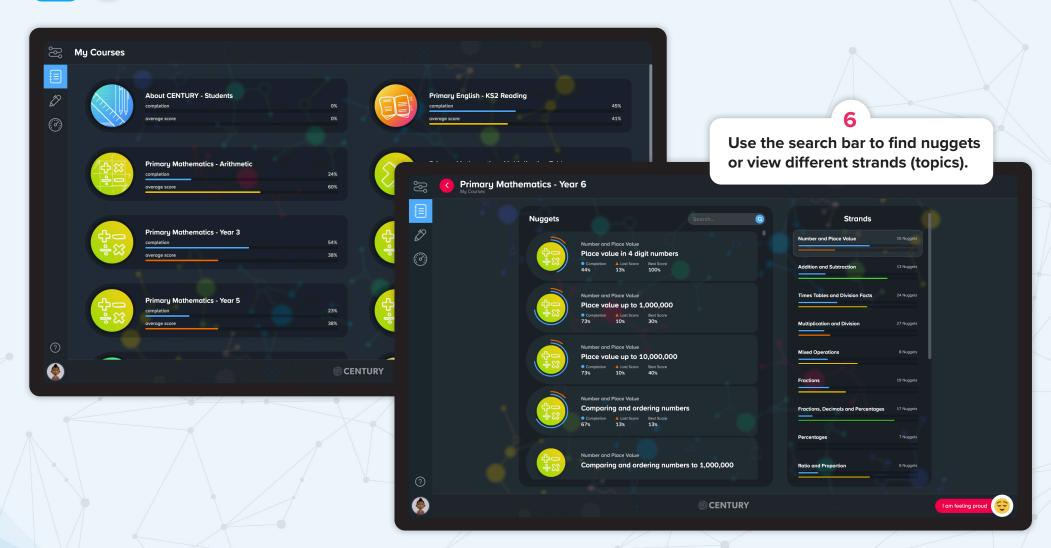
Click start to begin a nugget or diagnostic

# **MY COURSES**



5

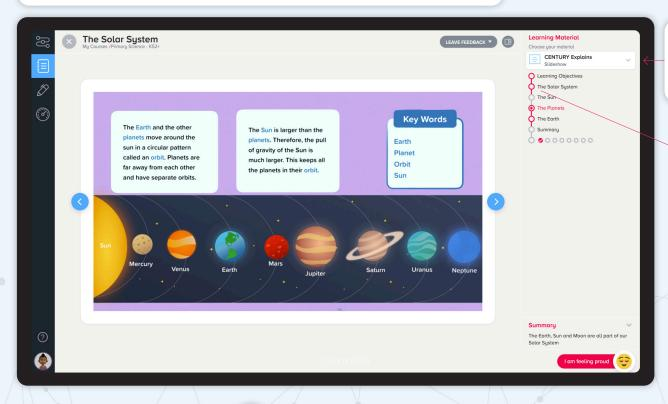
See all your subjects on CENTURY.



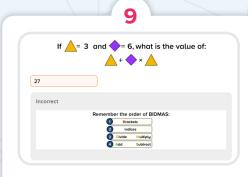
### **NUGGETS**



Nuggets are mini-lessons created by teachers to help you learn. They contain videos, slideshows and questions.



Choose if you want to watch a video or read some slides here.



You can go back to the video or slideshow at any time by clicking here.

10

CENTURY marks your work for you. Make sure to read the feedback CENTURY gives you, it will help you improve!

11

When you have finished, you can try the nugget again or move on to the next one.

## **MY ASSIGNMENTS**



12

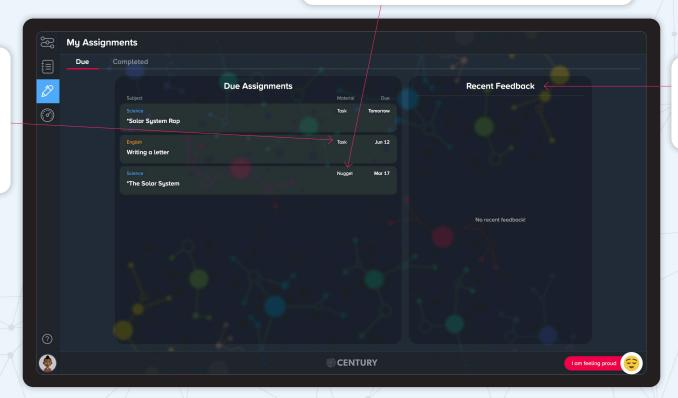
Complete work set by your teachers.

14

Nuggets - These are CENTURY's nuggets that your teacher wants you to complete.

Tasks - These are assignments created by your teachers. Remember to click 'submit task' when

you are finished!



15

Recent Feedback - See the feedback from your teacher.

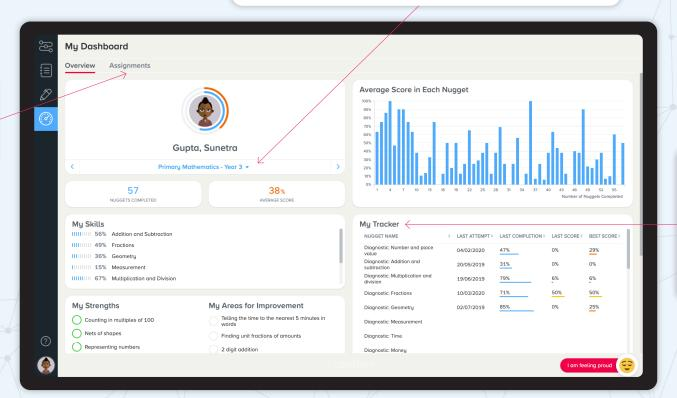
## **MY DASHBOARD**



16 Find out about your learning on CENTURY. See your strengths and areas for improvement.

Choose which subject you want to find out about.

Track your results on nuggets on **CENTURY.** 



Find out about your own unique strengths and areas for improvement and what you can do to improve your learning.



### **TOP TIPS FOR PRIMARY STUDENTS**



Make notes or a poster about what you have learnt.



Mix it up! Work on nuggets in different subjects.



**CENTURY'S AI** will work better if you do things by yourself.



Have a mini-break between each nugget.

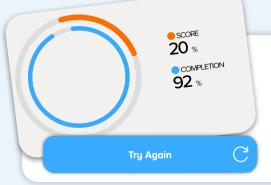


If you're still finding a nugget tricky after watching the video, try asking an adult for help.



Watch the video or read the slides before answering the questions. Go back to them if you get stuck.





Aim for a green score. If your score is red or yellow, try the nugget again!